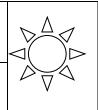
# Home Learning

# Year 1

Date: Friday 21<sup>st</sup> March 2025



Gospel Value: Compassion Catholic Virtue-Hope

Dates for your Diary

Tuesday 25<sup>th</sup> March-Parents' Evening 1-6pm-Years Reception, 1, 5 and 6.

An Amazing Assembly

We're sure you'll agree the children's assembly on Wednesday afternoon was a joy to see. We're so proud of the way the children participated and thank you for your support.

Relationships and Health Education

Next week on Wednesday afternoon in RHE we will be teaching a session called Physical Contact.

This session incorporates the PANTS resources from the NSPCC that teach children:

Privates are private.

Always remember your body belongs to you.

No means no.

Talk about secrets that upset you.

Speak up, someone can help.

Children will learn:

To know that they are entitled to bodily privacy.

That there are different people we can trust for help, especially those closest to us who care for us.

# **Oxford Reading Owl Books**

Every week we will continue to assign an online book (that is in line with their daily reading in school and you will be able to help your child read it and access online questions to check comprehension. We ask

that you write in your child's reading record when you have shared the online book at home. We hope you and your child enjoy this extra excellent reading resource.

Please also remember to sign and comment in the reading log when you have shared your child's Read Write Inc. Book at home. This book is directly linked to your child's reading stage and is a home book that strengthens and reinforces the reading material your child accesses in their daily phonic lessons.

# WOW Slips

Thank you for sharing your child's wow moments with us, the children are so happy to share these wonderful achievements with the class.

## If you ever need any more slips, please let us know and we'll pop them in your child's bookbag.

# Reading

We thank you for recording every time you read with your child at home in their yellow book.

The children will receive certificates and badges for reading 30, 60, 100 and 150 times.

We ask that the children's bookbags are in school **every Wednesday** in order for us to give them their new books. We thank you for your support.

## Handwriting and Phonics Support

On the following pages we have provided you with resources to support your child's learning at home.

We ask that you take time to refer to these with your child on a regular basis to help them progress with their learning. If your child can read the 'red' words on the last page, please ask them to try to spell them. Thank you.

# Home Learning Tasks

Reading	Times Table Rock Stars
Please read at least 5 times over the week.	Times Table Rock Stars allows the children to practice
Remember that from next Wednesday your child will	their times tables. Children in Year 1 practise
start bringing home their books. Please remember to	counting in 10s, 5s and 2s.
write in their reading journals so we can count their	PLEASE NOTE THE CHILDREN HAVE ACCESS TO ALL
reads.	THE TIMES TABLES SO PLEASE CONTINUE TO HELP
Remember that in their daily phonics lessons the children	THEM DEVELOP THEIR SKILLS, especially if they are
participate in reading activities.	now on 33, 44 or 55 club.

## Maths Games

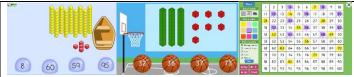
As part of their work on Counting in Tens and understanding Place Value, the children have thoroughly enjoyed the following games. Please have a play at home:

https://ictgames.com/sharkNumbers/mobile/index.html

https://www.topmarks.co.uk/learning-to-count/place-value-basketball

https://www.topmarks.co.uk/learning-to-count/paint-the-squares

Splat square is a teaching tool that you can use at home, especially when working on your child's 2s,5s and 10 times tables. The children can use the 100 square to 'splat' their multiples of 2s, 5s or 10s ad spot the patterns they have made. It's also very good when identifying and splatting odd and even numbers.



#### Maths Songs

Here are some dongs we sing in Maths that you may like to share at home to reinforce your child's understanding,

https://numberock.com/lessons/adding-doubles/



https://numberock.com/lessons/even-and-odd-numbers/



https://www.youtube.com/watch?v=4ZPgFfo0l3k



https://www.youtube.com/watch?v=8nokRGhevCw&list=PLQ9tM66CfklyxJqDujIZZjJOkqfHaISKo&index=6



https://www.youtube.com/watch?v=guNdJ5MtX1A



https://www.youtube.com/watch?v=74JhwbsVXQ8



https://www.youtube.com/watch?v=bGetqbqDVaA



https://www.youtube.com/watch?v=K6DSMZ8b3LE



https://www.youtube.com/watch?v=bkd-QFD7vMA



# **Phonics**

To help with the children's phonic progression, we have been playing games each morning linked to phonemes we've been recapping.

# This week, we've focused on










Cap of tex

Spail the boy

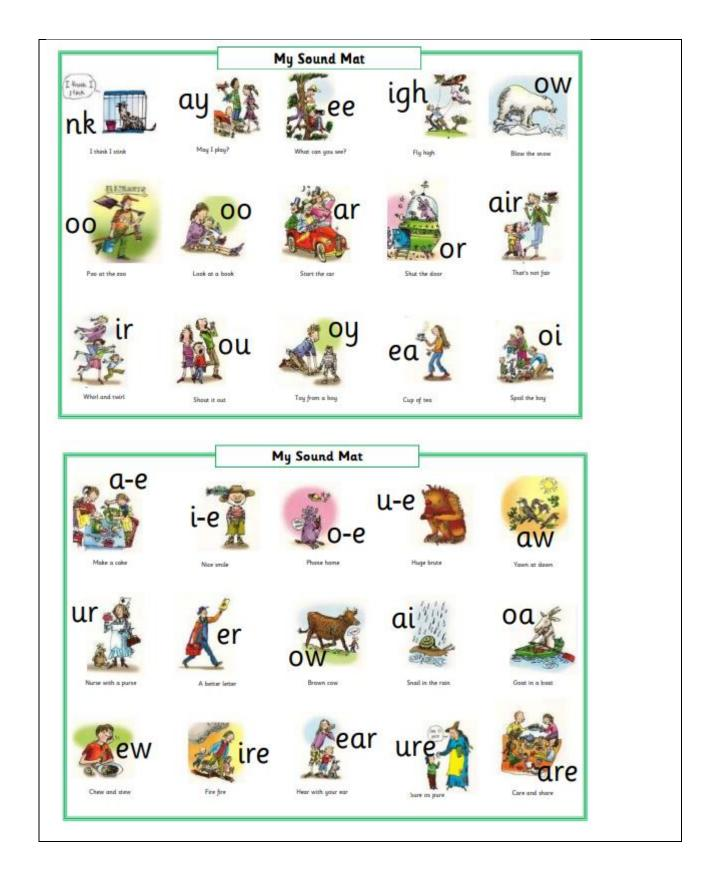
Please make use of the free games on Phonics Play to help with your child's phonic knowledge.

# https://www.phonicsplay.co.uk/resources



## Phonics

Please continue to practise going over these sounds with your child.



Red Words	Red Words	Red Words
the	of	want
to	all	some
I	are	come
go	her	where
so	was	there
no	they	when

Red Words	Red Words	Red Words
he	my	what
she	do	by
we	said	why
me	your	does
be	have	now
you	like	who